## **CITY OF CHICAGO SD 299**

## PARCC (2016-2018): Grade & Demographics

This display shows breakdowns of student performance on the PARCC assessment for subgroups of students.

The graph displays the percentage of students who achieved scores in the following PARCC performance level categories:

- Level 1 Dark Orange did not yet meet expectations
- Level 2 Light Orange partially met expectations
- Level 3 Yellow approached expectations
- Level 4 Light Green met expectations
- Level 5 Dark Green exceeded expectations

This is a zero-based graph. The percentage of students Ready for the Next Level are shown to the right of the zero line. The percentage of students in other levels are shown to the left of the zero line.

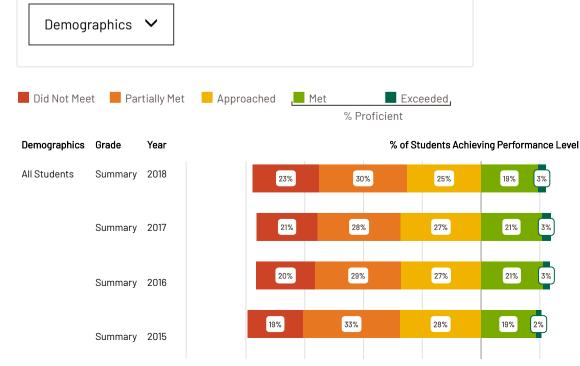
The Partnership for Assessment of Readiness for College and Career (PARCC) tests are designed to measure performance against rigorous standards. The tests go beyond multiple choice questions and require students to use skills like analyzing, problem solving, and writing effectively. All of these skills are necessary in order for students to be successful in the real world.

Students who met or exceeded expectations are likely to be on track for the next grade level and ultimately for college and career readiness.

The PARCC results will also be used to measure student growth for school and district accountability.

- Parents' Guide to Assessment in Illinois
- Illinois State Board of Education PARCC Primer
- <u>Illinois Learning Standards</u>
- PARCC
- Glossary of PARCC terms
- The Common Core State Standards: Insight into Their Development and Purpose
- What Parents Should Know About the Common Core
- Using Student Achievement Data to Support Instructional Decision Making

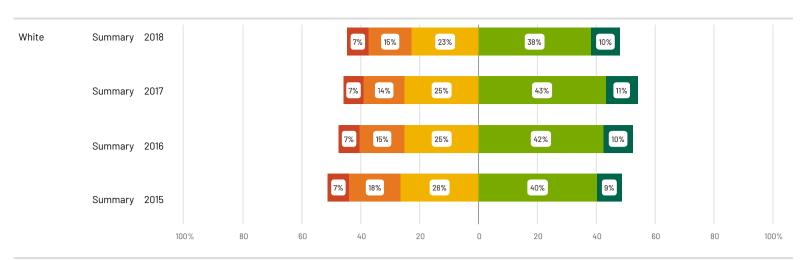
SELECT OELA Mathematics COMPARE: 2018, 2017, 2016, 2015 - Summary - All Students, White, Black, Hispanic, Asian Year Grade V

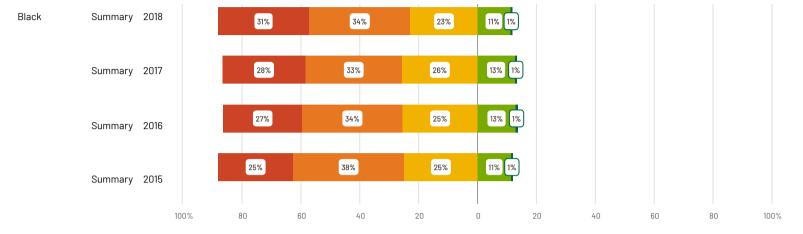


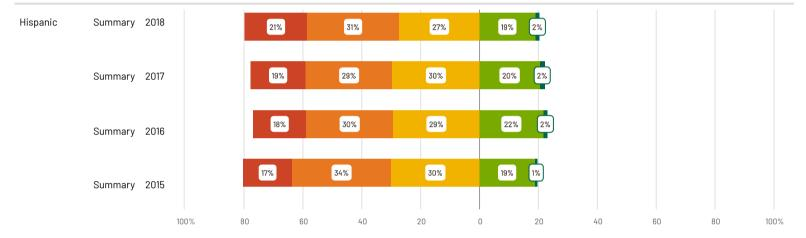
https://www.illinoisreportcard.com/district.aspx?source=trends&source2=parcc.details&Districtid=15016299025

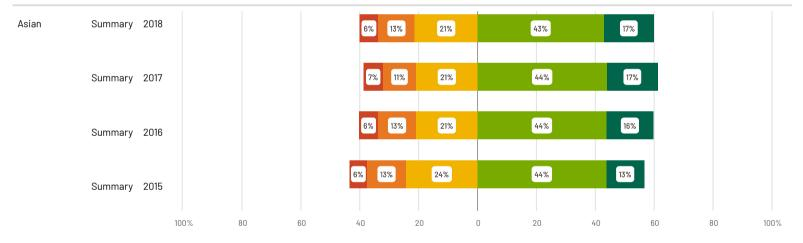
## CITY OF CHICAGO SD 299 |

100% 80 60 40 20 0 20 40 60 80 100%









https://www.illinoisreportcard.com/district.aspx?source=trends&source2=parcc.details&Districtid=15016299025